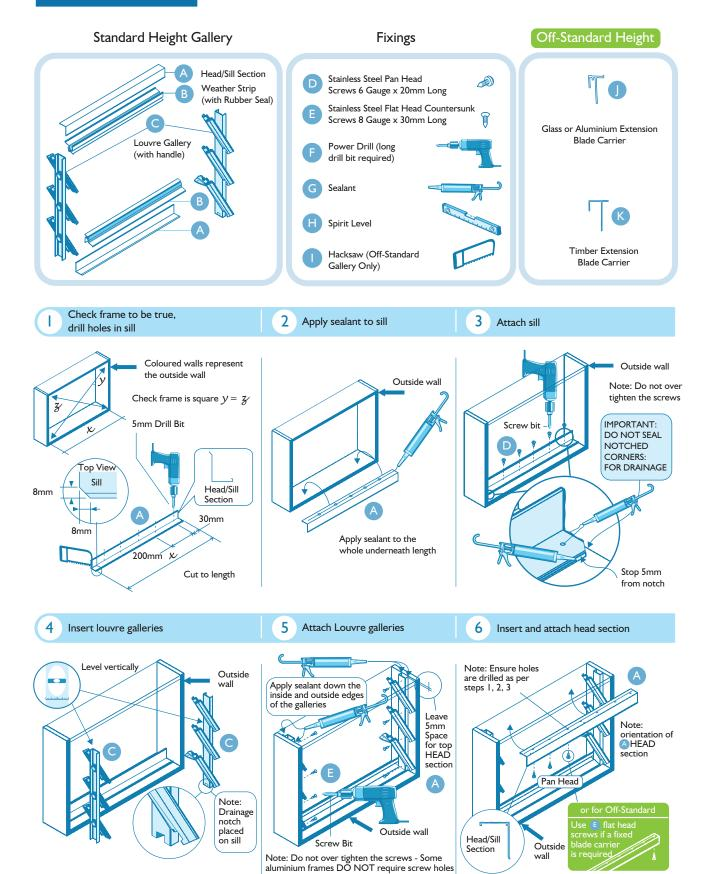




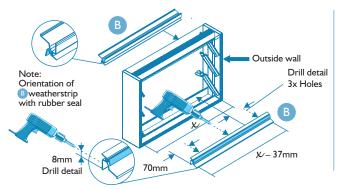
Installation Instructions

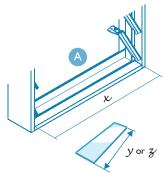


Installation Instructions

Check galleries to be true and plumb (Standard Height Only)

Calculation of blade width (Standard Height Only)



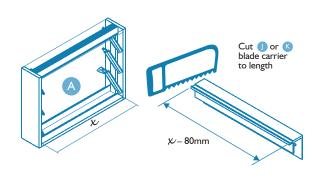


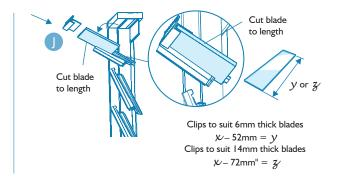
Clips to suit 6mm thick blades . & – 52mm = y Clips to suit 14mm thick blades \mathcal{V} – 72mm = \mathcal{Z}

TO INSERT BLADES: Slide blades into clips from the inside of the building. Wet clips to ease installation of blades



(Off-Standard Height Only)





8b Rotate blade and attach (Off-Standard Height Only)



